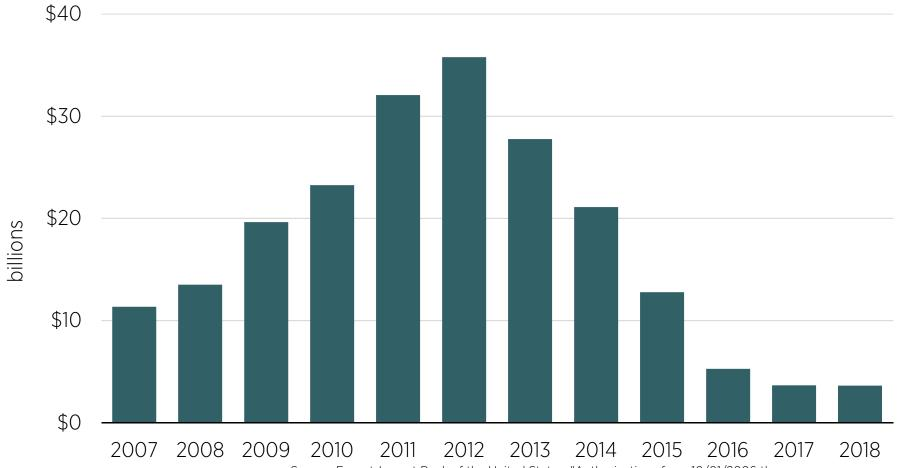
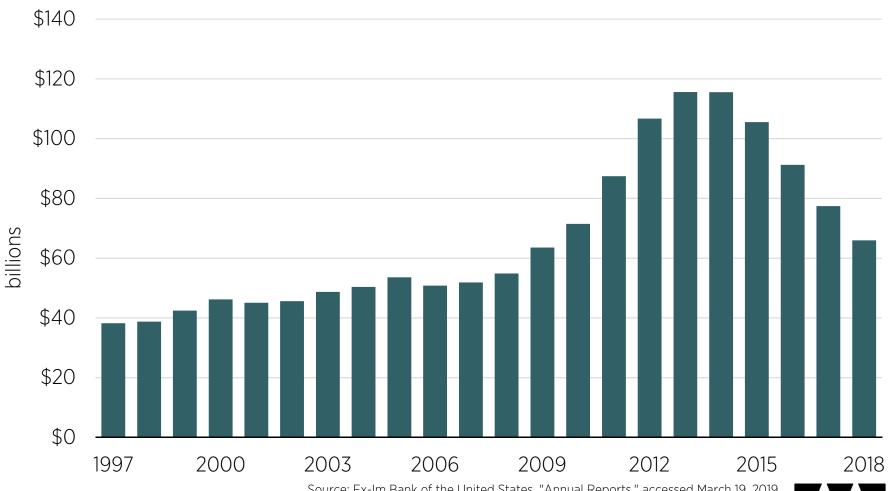
Total Dollar Value of Ex-Im Approvals for All Programs by Fiscal Year (2012 Inflation Adjusted Dollars)



Source: Export-Import Bank of the United States, "Authorizations from 10/01/2006 thru 12/31/2017," accessed March 19, 2019, https://data.exim.gov/dataset/Authorizations-From -10-01-2006-Thru-12-31-2017/vbhv-d8am/data.



Total Exposure of the Ex-Im Bank by year (2012 Inflation Adjusted Dollars)



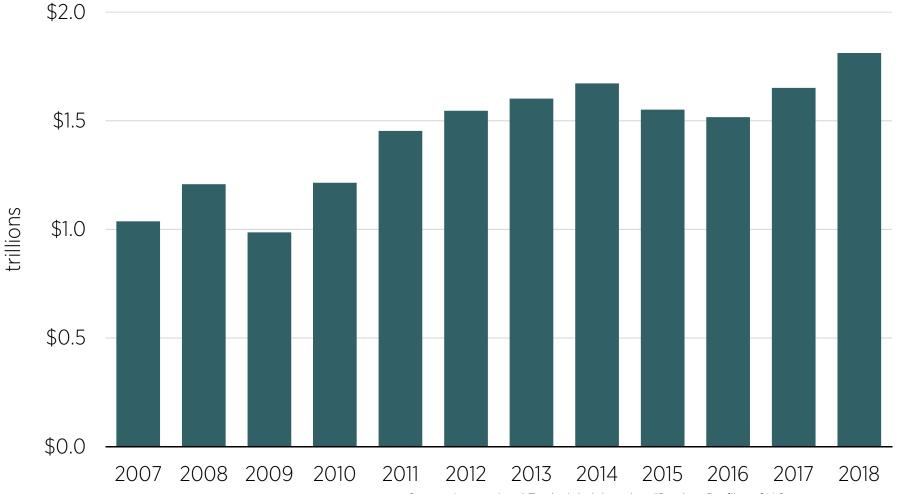
Source: Ex-Im Bank of the United States, "Annual Reports," accessed March 19, 2019, https://www.exim.gov/news/reports/annual-reports.

Oregon State University, "Download Conversion Factors," accessed March 19, 2019, https://liberalarts.oregonstate.edu/spp/polisci/faculty-staff/robert-sahr/inflation-conversion-factors-years-1774-estimated-2024-dollars-recent-years/download-conversion-factors.

Produced by Veronique de Rugy and Justin Leventhal, October 2018.

MERCATUS

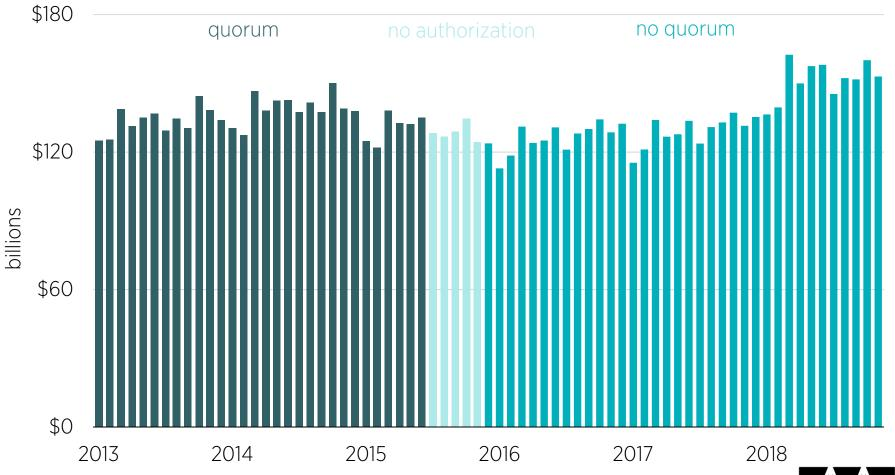
Total Dollar Value of US Exports (ITA, 2012 Inflation Adjusted Dollars)



Source: International Trade Administration, "Product Profiles of U.S. Merchandise Trade with a Selected Market," accessed on March 19, 2019, http://tse.export.gov/tse/TSEReports.aspx?DATA=NTD&39.1183579&-77.211762&false. Oregon State University, "Download Conversion Factors," accessed March 19, 2019, https://liberalarts.oregonstate.edu/spp/polisci/faculty-staff/robert-sahr/inflation-conversion-factors-years-1774-estimated-2024-dollars-recent-years/download-conversion-factors. Produced by Veronique de Rugy and Justin Leventhal, July 2018.



Dollar Value of Monthly US Exports, January 2013 through November 2018 (2012 Inflation Adjusted Dollars)

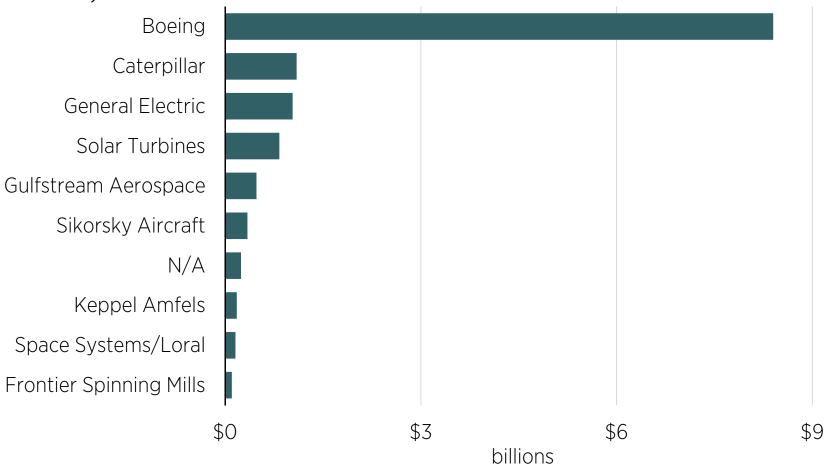


Source: World Trade Organization, "Monthly Merchandise Trade Value," accessed March 19, 2019, https://www.wto.org/english/res_e/statis_e/short_term_stats_e.htm.
Oregon State University, "Download Conversion Factors," accessed March 19, 2019, https://liberalarts.oregonstate.edu/spp/polisci/faculty-staff/robert-sahr/inflation-conversion-factors-years-1774-estimated-2024-dollars-recent-years/download-conversion-factors.

Produced by Veronique de Rugy and Justin Leventhal, August 2018.

MERCATUS

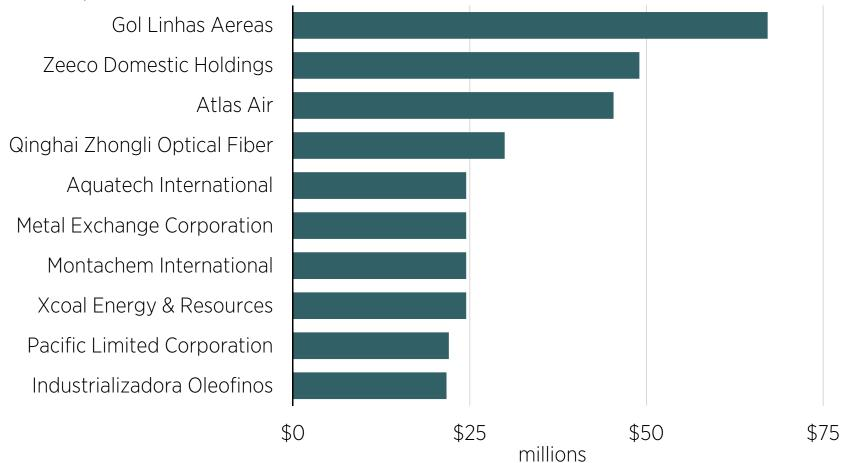
Top 10 US Ex-Im Bank Beneficiaries in 2014 (2012 Inflation Adjusted Dollars)



Source: Export-Import Bank of the United States, "Authorizations from 10/01/2006 thru 06/30/2018," accessed March 19, 2019, https://data.exim.gov/dataset/Authorizations-From-10-01-2006-Thru-12-31-2017/vbhv-d8am/data.



Top 10 US Ex-Im Bank Beneficiaries in 2018 (2012 Inflation Adjusted Dollars)



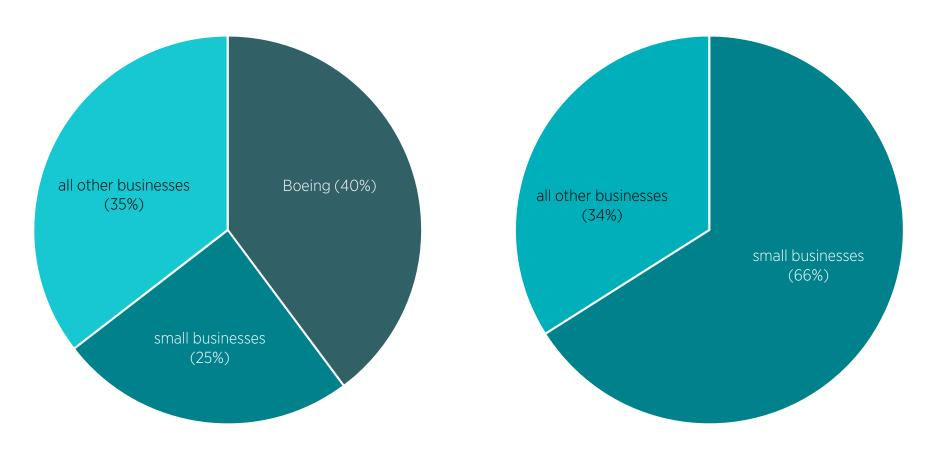
Source: Export-Import Bank of the United States, "Authorizations from 10/01/2006 thru 06/30/2018," accessed March 19, 2019, https://data.exim.gov/dataset/Authorizations-From-10-01-2006-Thru-12-31-2017/vbhv-d8am/data.



How Has the Ex-Im Bank's Aid Changed without a Quorum?

2014: US Businesses Aided (Quorum)

2018: US Businesses Aided (No Quorum)

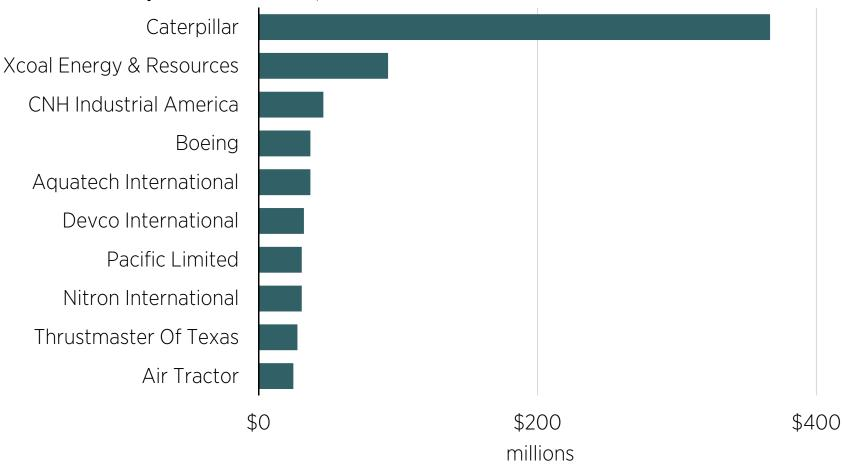


Source: Export-Import Bank of the United States, "Authorizations from 10/01/2006 thru 06/30/2018," accessed March 19, 2019, https://data.exim.gov/dataset/Authorizations-From-10-01-2006 -Thru-06-30-2018/vbhv-d8am/data.

Produced by Veronique de Rugy and Justin Leventhal, December 2018.



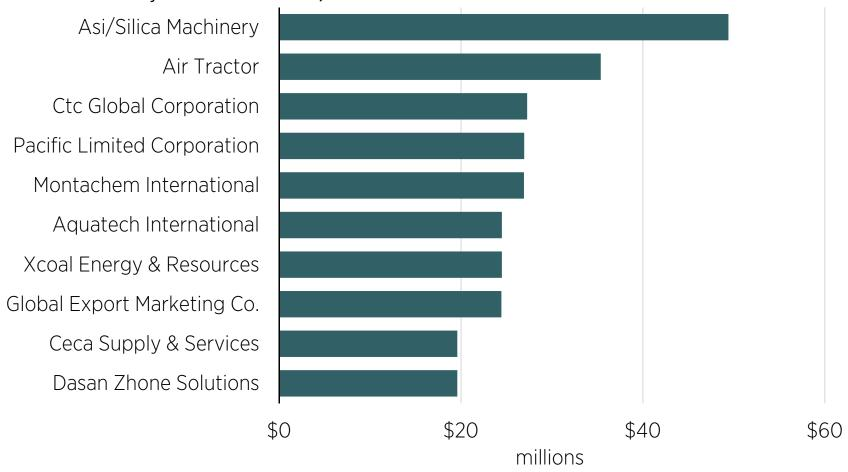
Top 10 Small Business Authorizations by The Ex-Im Bank in 2014 (2012 Inflation Adjusted Dollars)



Source: Export-Import Bank of the United States, "Authorizations from 10/01/2006 thru 06/30/2018," accessed March 19, 2019, https://data.exim.gov/dataset/Authorizations-From-10-01-2006-Thru-12-31-2017/vbhv-d8am/data.



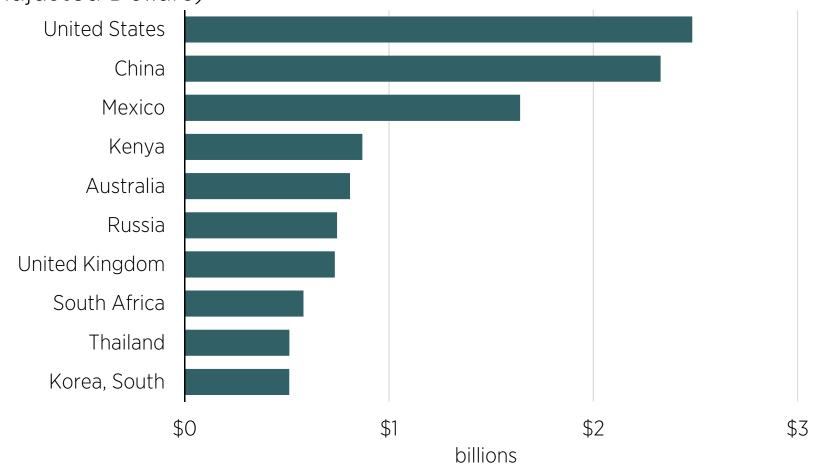
Top 10 Small Business Authorizations by The Ex-Im Bank in 2018 (2012 Inflation Adjusted Dollars)



Source: Export-Import Bank of the United States, "Authorizations from 10/01/2006 thru 06/30/2018," accessed March 19, 2019, https://data.exim.gov/dataset/Authorizations-From-10-01-2006-Thru-12-31-2017/vbhv-d8am/data.



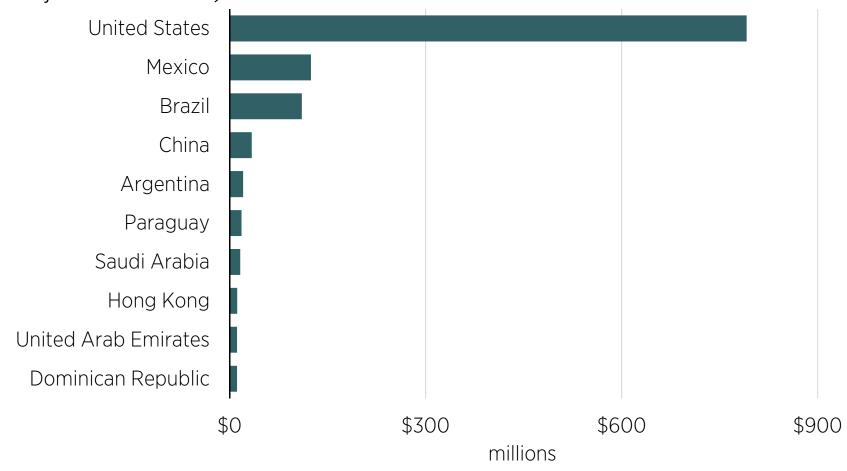
Top 10 Foreign Countries receiving Ex-Im Aid in 2014 (2012 Inflation Adjusted Dollars)



Source: Export-Import Bank of the United States, "Authorizations from 10/01/2006 thru 06/30/2018," accessed March 19, 2019, https://data.exim.gov/dataset/Authorizations-From-10-01-2006-Thru-12-31-2017/vbhv-d8am/data.



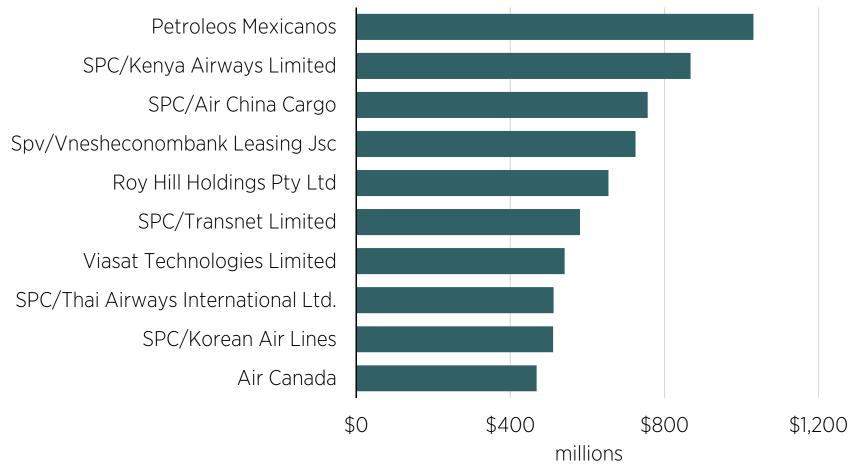
Top 10 Foreign Countries Receiving Ex-IM Aid in 2018 (2012 Inflation Adjusted Dollars)



Source: Export-Import Bank of the United States, "Authorizations from 10/01/2006 thru 06/30/2018," accessed March 19, 2019, https://data.exim.gov/dataset/Authorizations-From-10-01-2006-Thru-12-31-2017/vbhv-d8am/data.



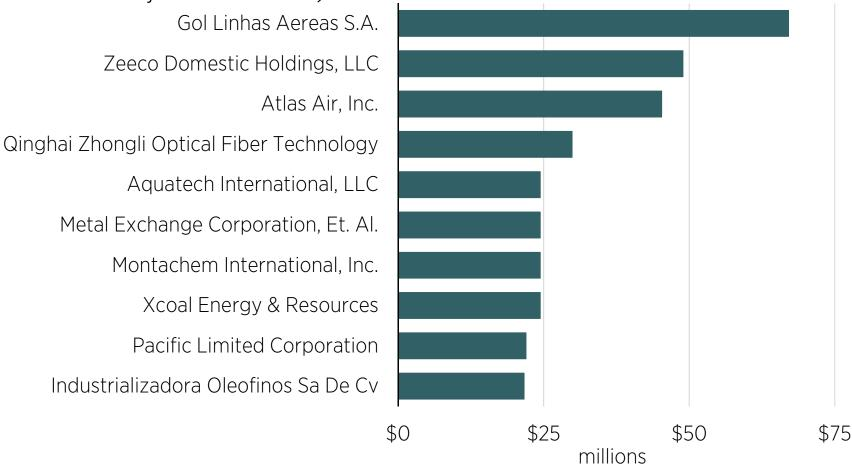
Top 10 Borrowing Companies Receiving Ex-Im Aid in 2014 (2012 Inflation Adjusted Dollars)



Source: Export-Import Bank of the United States, "Authorizations from 10/01/2006 thru 06/30/2018," accessed March 19, 2019, https://data.exim.gov/dataset/Authorizations-From-10-01-2006-Thru-12-31-2017/vbhv-d8am/data.



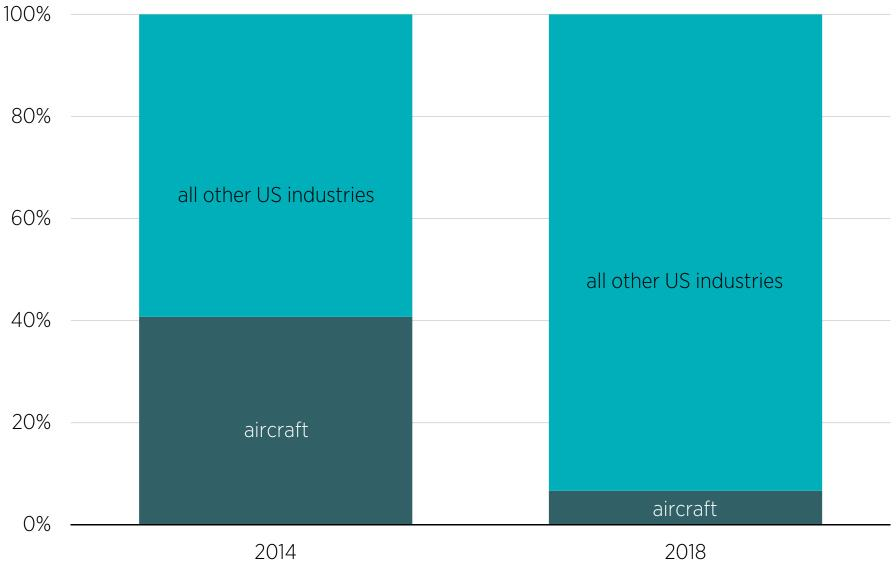
Top 10 Borrowing Companies Receiving Ex-Im Aid in 2018 (2012 Inflation Adjusted Dollars)



Source: Export-Import Bank of the United States, "Authorizations from 10/01/2006 thru 06/30/2018," accessed March 19, 2019, https://data.exim.gov/dataset/Authorizations-From-10-01-2006-Thru-12-31-2017/vbhv-d8am/data.



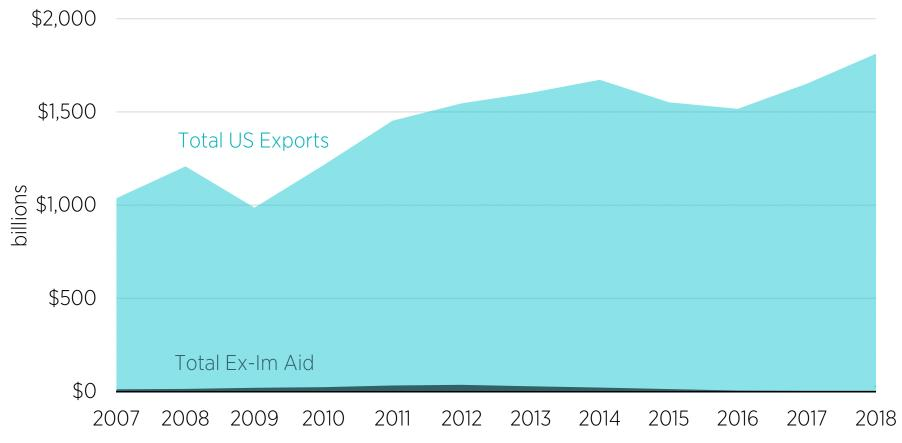
Ex-Im Bank Aid Directed to Aircraft and Aircraft Manufacturing Industry



Source: Export-Import Bank of the United States, "Authorizations from 10/01/2006 thru 06/30/2018," accessed March 19, 2019, https://data.exim.gov/dataset/Authorizations-From-10-01 -2006-Thru-06-30-2018/vbhv-d8am/data. Produced by Veronique de Rugy and Justin Leventhal, December 2018.



US Export Value Compared to Total Ex-Im Aid (2012 Inflation Adjusted Dollars)



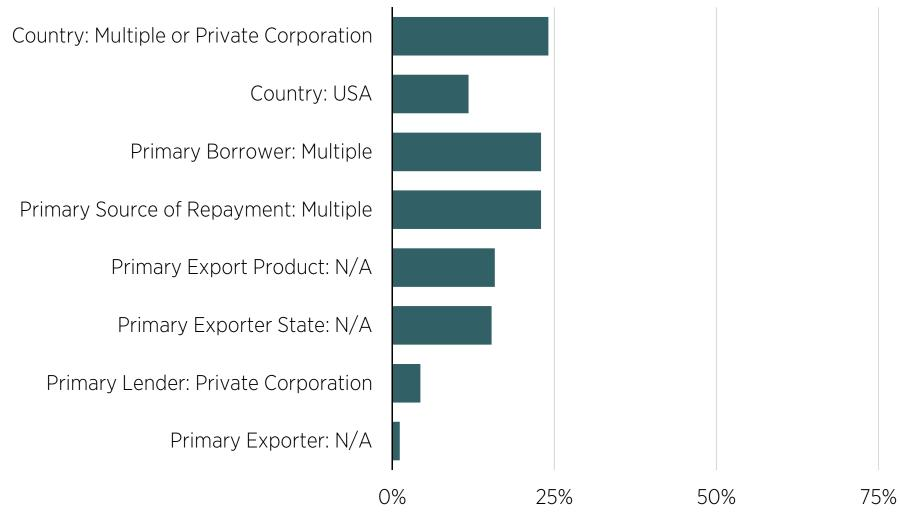
Source: Export-Import Bank of the United States, "Authorizations from 10/01/2006 thru 06/30/2018," accessed March 19, 2019, https://data.exim.gov/dataset/Authorizations-From-10-01-2006-Thru-12-31-2017/vbhv-d8am/data. International Trade Administration, "Product Profiles of U.S. Merchandise Trade with a Selected Market," accessed on March 19, 2019, http://tse.export.gov/tse/TSEReports.aspx?DATA=NTD&39.1183579&-77.211762&false.

Oregon State University, "Download Conversion Factors," accessed March 19, 2019, https://liberalarts.oregonstate.edu/spp/polisci/faculty-staff/robert-sahr/inflation-conversion-factors-years-1774-estimated-2024-dollars-recent-years/download-conversion-factors.

Produced by Veronique de Rugy and Justin Leventhal, August 2018.



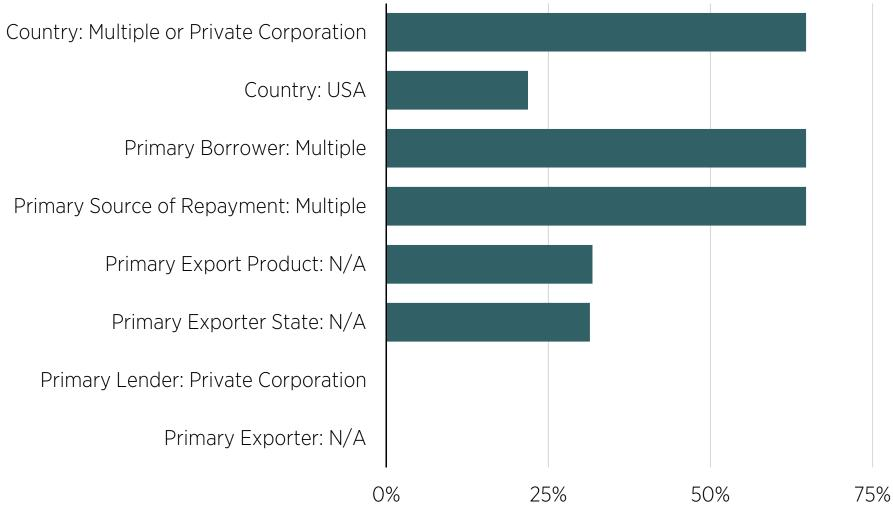
Ambiguous Reporting From the Ex-Im Bank: FY2014



Source: Export-Import Bank of the United States, "Authorizations from 10/01/2006 thru 06/30/2018," accessed February 18, 2019, https://data.exim.gov/dataset/Authorizations-From-10-01 -2006-Thru-06-30-2018/vbhv-d8am/data. Produced by Veronique de Rugy and Justin Leventhal, December 2018.



Ambiguous Reporting From the Ex-Im Bank: FY2018



Source: Export-Import Bank of the United States, "Authorizations from 10/01/2006 thru 06/30/2018," accessed February 18, 2019, https://data.exim.gov/dataset/Authorizations-From-10-01 -2006-Thru-06-30-2018/vbhv-d8am/data. Produced by Veronique de Rugy and Justin Leventhal, December 2018.

