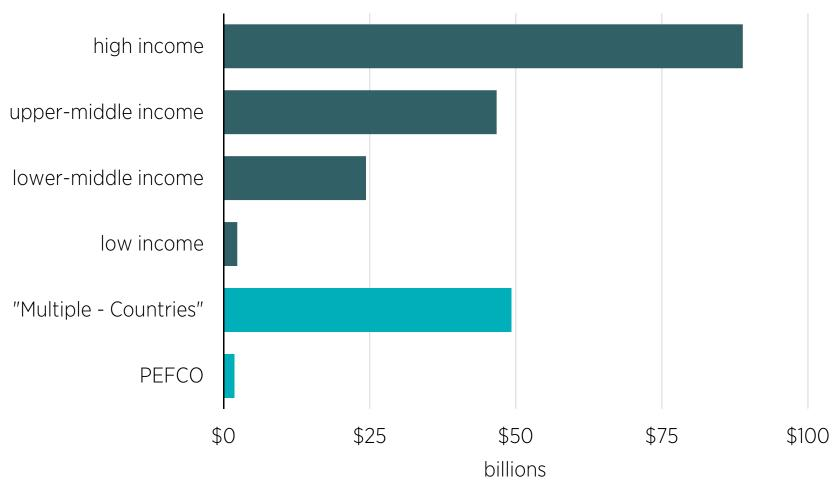
Ex-Im Insurance, Loans, Loan Guarantees and Working Capital by Destination of Export (FY2007 - FY2018)

The Ex-Im Bank's export aid is skewed heavily to richer nations over poorer ones.

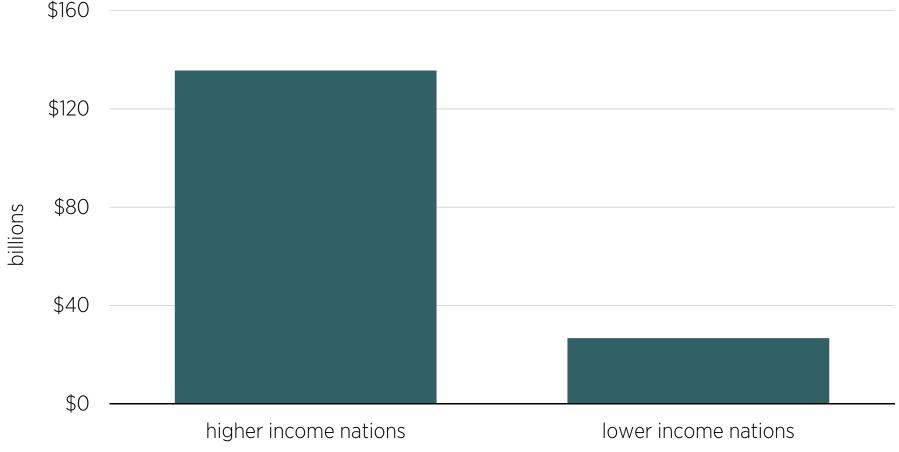


Source: Export-Import Bank of the United States, "Authorizations from 10/01/2006 thru 06/30/2019," accessed December 11, 2019, https://data.exim.gov/dataset/Authorizations-From-10-01-2006-Thru-06-30-2019/vbhv-d8am. Produced by Veronique de Rugy and Justin Leventhal, December 2019. MERCATUS



Total Ex-Im Bank Aid to Higher Income Nations and Lower Income Nations (FY2007 - FY2018)

The Ex-Im Bank has provided more than five times as much aid for exports to high and upper-middle income nations than lower-middle and low income nations.

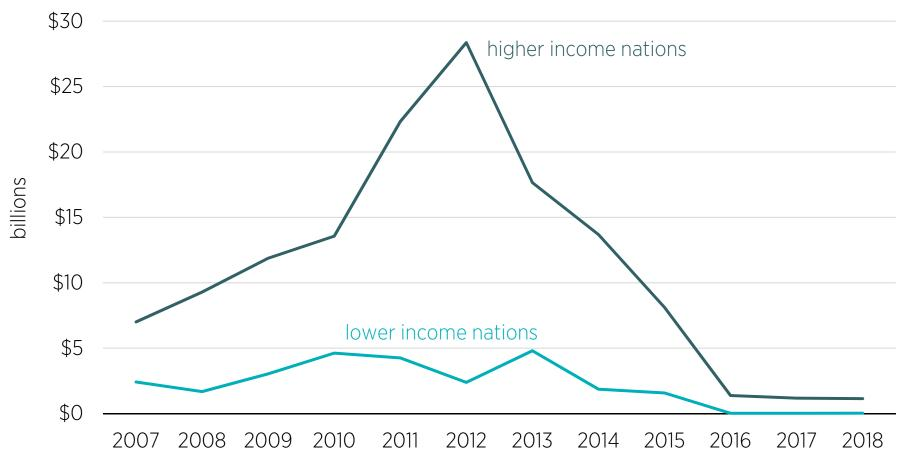


Source: Export-Import Bank of the United States, "Authorizations from 10/01/2006 thru 06/30/2019," accessed December 11, 2019, https://data.exim.gov/dataset/Authorizations-From-10-01-2006-Thru-06-30-2019/vbhv-d8am. Produced by Veronique de Rugy and Justin Leventhal, December 2019. MERCATUS



Ex-Im Bank Aid for Exports to Higher Income Nations and Lower Income Nations

In all years, the Ex-Im Bank's aid to exports to higher income nations exceeds that to lower income nations.

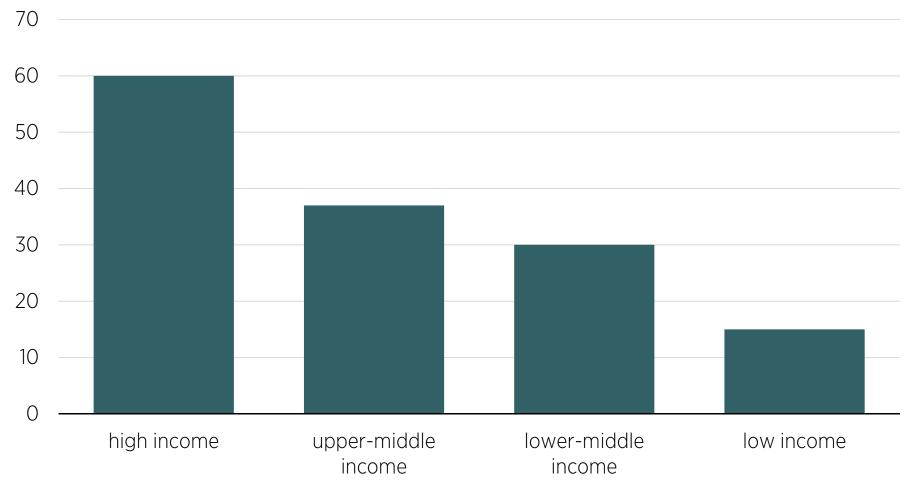


Source: Export-Import Bank of the United States, "Authorizations from 10/01/2006 thru 06/30/2019," accessed December 11, 2019, https://data.exim.gov/dataset/Authorizations-From-10-01-2006-Thru-06-30-2019/vbhv-d8am. Produced by Veronique de Rugy and Justin Leventhal, December 2019. MERCATUS



Number of Nations That Received Ex-Im Bank Supported Exports (FY2007 - FY2018)

More high income nations recieve Ex-Im Bank backed exports than low income nations.

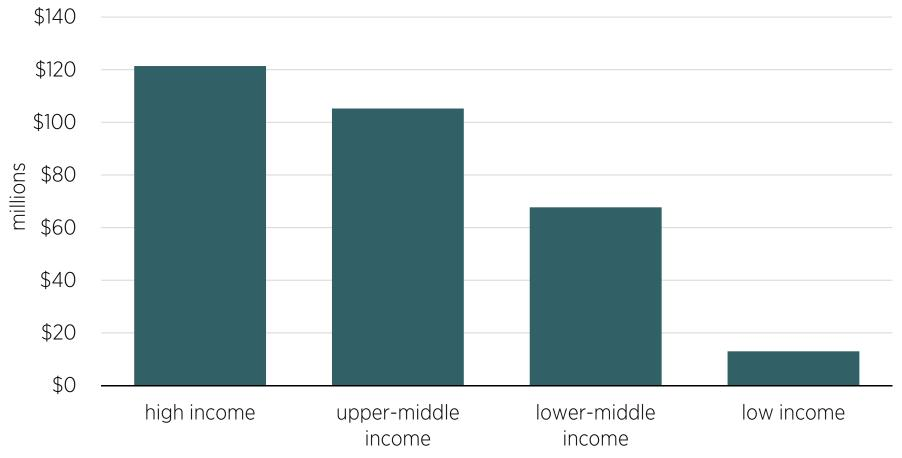


Source: Export-Import Bank of the United States, "Authorizations from 10/01/2006 thru 06/30/2019," accessed December 11, 2019, https://data.exim.gov/dataset/Authorizations-From-10-01-2006-Thru-06-30-2019/vbhv-d8am.



Average Export Aid Per Nation Exported To By Income Group (FY2007 - FY2018)

Factoring in the number of nations in each income group to which the Ex-m Bank aids exports, high income nations still receive more than any other income group of nations.

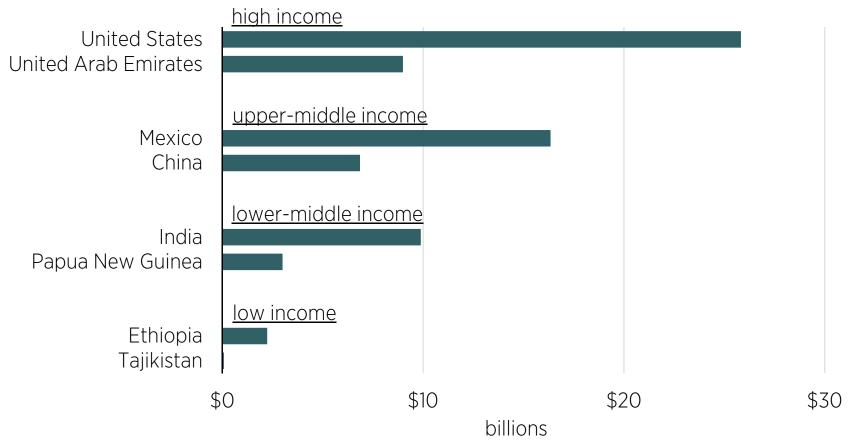


Source: Export-Import Bank of the United States, "Authorizations from 10/01/2006 thru 06/30/2019," accessed December 11, 2019, https://data.exim.gov/dataset/Authorizations-From-10-01-2006-Thru-06-30-2019/vbhv-d8am.

Produced by Veronique de Rugy and Justin Leventhal, December 2019. MERCATUS

Top Destinations for Exports Supported by the Ex-Im Bank by National Income Category, in Dollars (FY2007 - FY2018)

Exports supported by the Ex-Im Bank are focused in a small number of higher income nations.

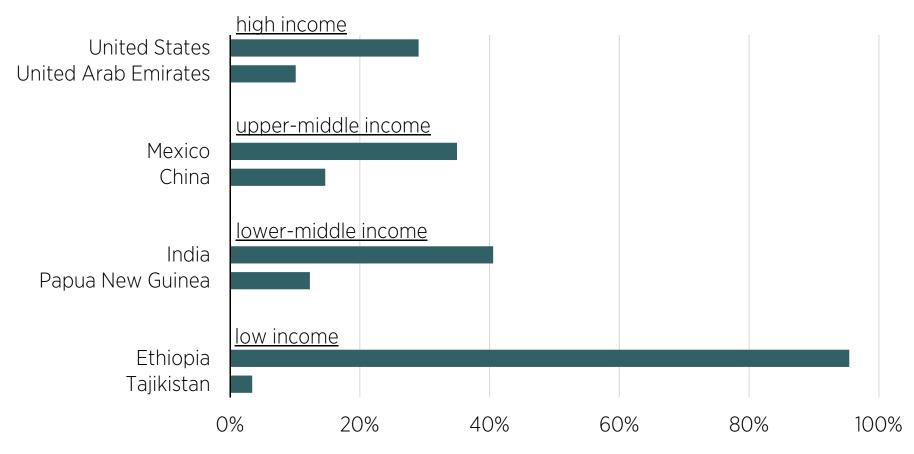


Source: Export-Import Bank of the United States, "Authorizations from 10/01/2006 thru 06/30/2019," accessed December 11, 2019, https://data.exim.gov/dataset/Authorizations-From-10-01-2006-Thru-06-30-2019/vbhv-d8am.

Produced by Veronique de Rugy and Justin Leventhal, December 2019. MERCATUS

Top Destinations for Exports Supported by the Ex-Im Bank by National Income Category, Percent of Income Group's Aid (FY2007 - FY2019)

Exports supported by the Ex-Im Bank are focused in a few countries, esspecially when comparing poorer nations.



Source: Export-Import Bank of the United States, "Authorizations from 10/01/2006 thru 06/30/2019," accessed December 11, 2019, https://data.exim.gov/dataset/Authorizations-From-10-01-2006-Thru-06-30-2019/vbhv-d8am.

Produced by Veronique de Rugy and Justin Leventhal, December 2019. MERCATUS