

FISCAL YEARS 2013-2015

MISSOURI FISCAL RATIOS

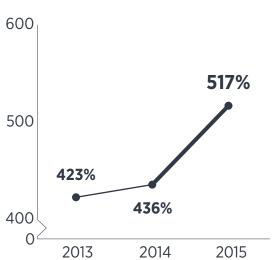






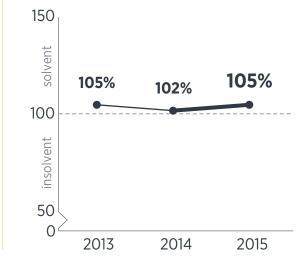
CASH

cash to short-term liabilities



BUDGET

revenues to expenses

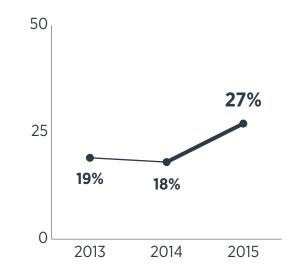






LONG RUN

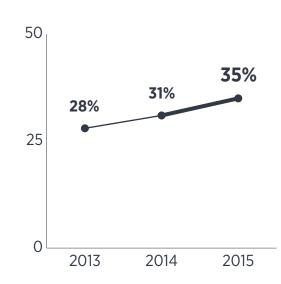
long-term liabilities to total assets



•

TRUST FUND

pensions to income



higher ratios **STRENGTHEN** fiscal health

higher ratios **WEAKEN** fiscal health