

**FISCAL YEARS 2013-2015** 

### **OHIO FISCAL RATIOS**







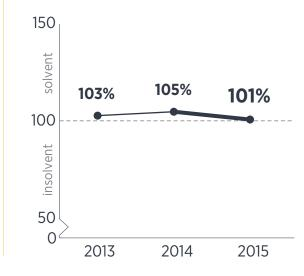


# cash to short-term liabilities



#### **BUDGET**

### revenues to expenses

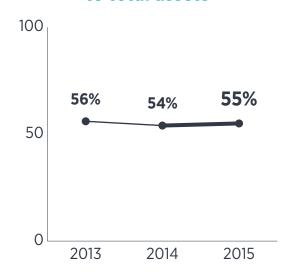


### 0



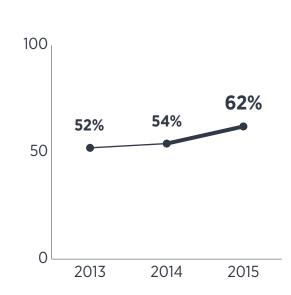


## long-term liabilities to total assets



### TRUST FUND

### pensions to income



higher ratios **STRENGTHEN** fiscal health

higher ratios **WEAKEN** fiscal health