

**FISCAL YEARS 2013-2015** 

## **SOUTH CAROLINA FISCAL RATIOS**

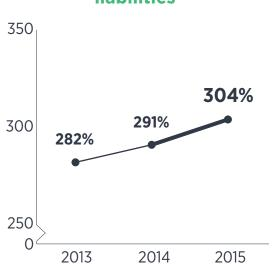






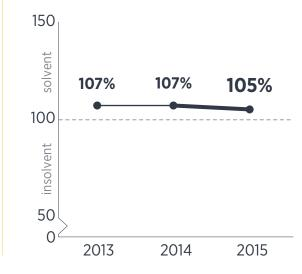


# cash to short-term liabilities



### BUDGET

### revenues to expenses

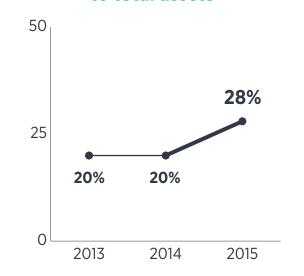






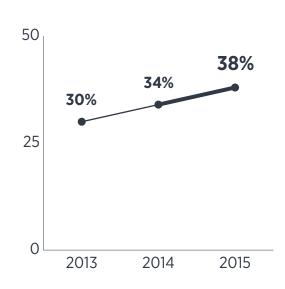
#### **LONG RUN**

## long-term liabilities to total assets



#### **TRUST FUND**

## pensions to income



 $higher\ ratios\ {f STRENGTHEN}\ fiscal\ health$ 

higher ratios **WEAKEN** fiscal health