

FISCAL YEARS 2013-2015

VIRGINIA FISCAL RATIOS

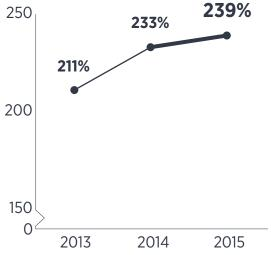








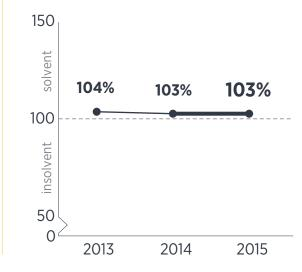
cash to short-term liabilities 233%





BUDGET

revenues to expenses

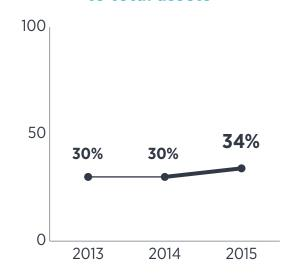






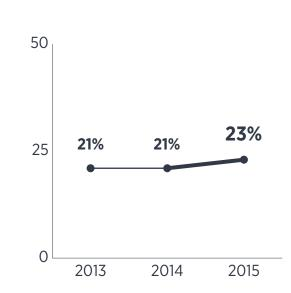


long-term liabilities to total assets





pensions to income



higher ratios **STRENGTHEN** fiscal health

higher ratios **WEAKEN** fiscal health