

**FISCAL YEARS 2013-2015** 

## **WASHINGTON FISCAL RATIOS**

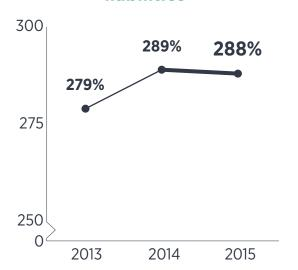






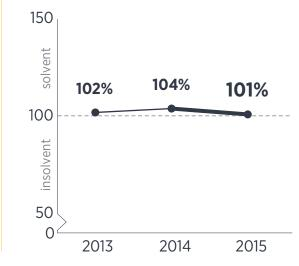
CASH

cash to short-term liabilities



BUDGET

revenues to expenses

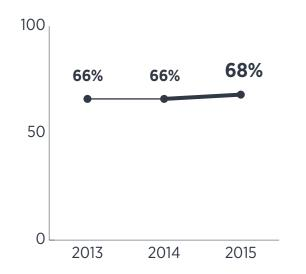






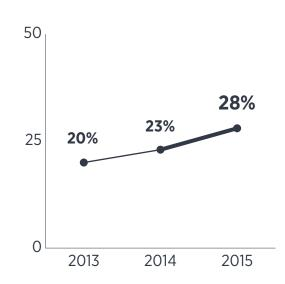


long-term liabilities to total assets





## pensions to income



higher ratios **STRENGTHEN** fiscal health

higher ratios **WEAKEN** fiscal health