

**FISCAL YEARS 2013-2015** 

## **WEST VIRGINIA FISCAL RATIOS**

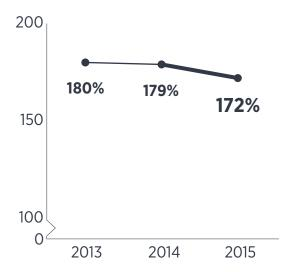






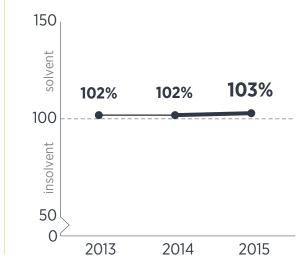


# cash to short-term liabilities



#### BUDGET

### revenues to expenses

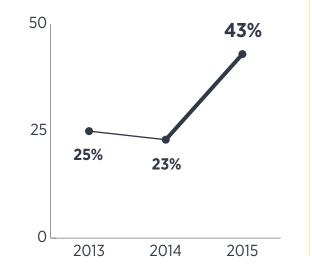






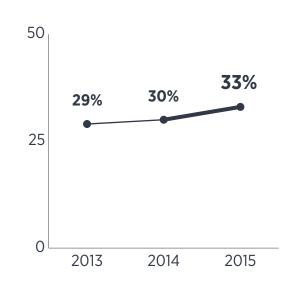
#### **LONG RUN**

## long-term liabilities to total assets



## TRUST FUND

### pensions to income



higher ratios **STRENGTHEN** fiscal health

higher ratios **WEAKEN** fiscal health