

FISCAL YEARS 2013-2015

WISCONSIN FISCAL RATIOS

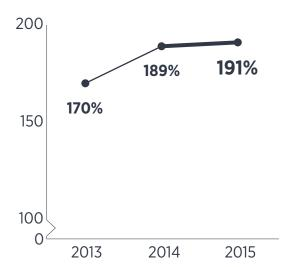






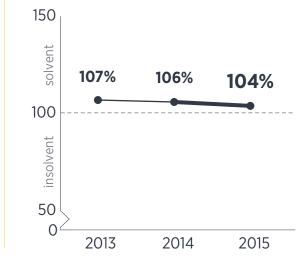
CASH

cash to short-term liabilities



BUDGET

revenues to expenses

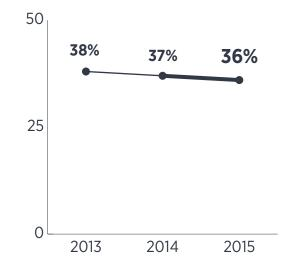






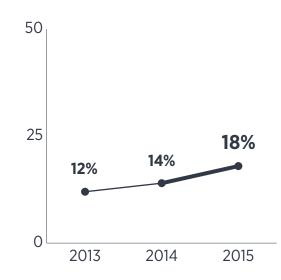
LONG RUN

long-term liabilities to total assets



TRUST FUND

pensions to income



higher ratios **STRENGTHEN** fiscal health

higher ratios **WEAKEN** fiscal health